

MI-PLAN IP BALANCED PLUS FUND



As of 2025/02/28

FUND INFORMATION

Inception date Sector* Minimum investment	2004/05/31 South African MA High Equity Lump sum: R10 000; Monthly: R1 000		JSE Code	Annual Management Feee (ex	TER (%)	TC (%)	TIC (%)	NAV	Units in Issue
Risk Profile	Aggressive			VAT)					
Asset Composition	Equity, Fixed Interest and Cash	Fee Class							
Regulation 28 Compliant	Yes	B2: Institutional	PEPB2	0.60%	0.91	0.04	0.95	R 40.01	372 533
Benchmark	South African MA High Equity average	B5: Retail and Clean	PEPB5	0.75%	1.08	0.04	1.12	R 39.99	7 360 800
Fund Size	R 309 293 522	DJ. Netali alid Clean	T LT D3	0.73/0	1.00	0.04	1.12	N 33.33	7 300 800

Distributions per unit (Class B5) - CPU			
2024-03	28.07		
2024-06	38.01		
2024-09	38.06		
2024 12	22.56		

Quarterly

The **Total Expense Ratio (TER)** of the value of the financial product was incurred as expenses relating to the administration of the financial product. The **Transaction Cost (TC)** of the value of the financial product was incurred as costs relating to the buying and selling of underlying assets within the financial product. **Total Investment Charges (TIC)** of the value of the financial product was incurred as costs relating to the investment of the financial product. The TER, TC and TIC figures are inclusive of VAT. The period (annualised) was from 1 January 2022 to 31 December 2024.

INVESTOR PROFILE

Income distribution

This fund is suitable for investors with an investment time horizon of 5 years or longer who wish to have their fund managed to a specified real return target with appropriate risk controls.

A higher TER does not necessarily imply a poor return, nor does a low TER imply a good return. The current TER may not necessarily be an accurate indication of future TER's. Transaction Costs are a necessary cost in administering the financial product and impacts financial product returns. It should not be considered in isolation as returns may be impacted by many other factors over time including market returns, the type of financial product, the investment decisions of the investment manager and the TER.

OBJECTIVE

The fund aims to achieve aggressive capital appreciation with reasonable volatility.

APPLICATION

The Mi-Plan IP Balanced Plus Fund is a risk-managed balanced portfolio comprising of a range of domestic and foreign asset classes. The fund also forms part of Mi-Plan's range of risk-controlled portfolios in a time-based process designed to integrate the portfolio construction or asset allocation framework with our proprietary financial planning software called MI-PLAN.

FUND MANAGEMENT



Tony Bell BCOM (Hons), MBA Portfolio Manager ThinkCell

Many investors worry that we are entering bear market territory in US equities. In recent weeks, there has been a sharp pullback in many leaders, with the magnificent seven not looking as magnificent as before. Their combined performance, since reaching a peak in late December, is a decline of just over 15%. President Trump has created chaos with everything from trade wars to currency wars initiated since the start of his second term. Interpreting all of this together over such a short period seems complicated. One clue as to President Trump's thinking may be found in a paper entitled "A Users Guide to Restructuring the Global Trading System" by Stephen Miran from Hudson Bay Capital, dated Nov 2024. In his paper, Miran argues that the root cause of economic imbalance lies in persistent dollar overvaluation that prevents the balancing of international trade, and that this overvaluation is driven by inelastic demand for reserve assets. Miran argues for tariffs and dollar devaluation. What is the impact on financial markets? Volatility has increased along with equity risk premium. The rotation out of high-growth, high-beta stocks in the US has been marked. Conversely, more defensive sectors have performed well. Portfolio positioning over the past two months has remained defensive.

An analysis of factors affecting the adherence to the policy objective is contained in the fund manager commentary together with performance as reported. A detailed listing of changes from the previous quarter is available on request from info@miplan.co.za or clientservices@ipmc.co.za

Collective Investment Schemes are generally medium to long term investments. The value of participatory interests or the investment may go down as well as up. Past performance is not necessarily a guide to future performance. Collective investment schemes are traded at ruling prices and can engage in borrowing and scrip lending. A schedule of fees and charges and maximum commissions is available on request from the manager. The Manager does not provide any guarantee either with respect to the capital or the return of a portfolio. The Manager retains full legal responsibility for the Fund, regardless of Co-Naming arrangements. Transaction cutoff time is 14:00 (17h00 at quarter end). Prices are published daily and available in newspapers countrywide, as well as on request from the Manager. IP Management Company (RF) Pty Ltd is the authorised Manager of the Scheme contact 021 673 1340 or ipmc_clientservices@fundrock.com. Standard Bank is the trustee / custodian - contact compliance - IP@standardbank.co.za. Additional information including application forms, the annual report of the Manager and detailed holdings of the portfolio as at the last quarter end are available, free of charge, from ipmc_clientservices@fundrock.com. IP Management Company is a member of ASISA. A statement of changes in the composition of the portfolio during the reporting period is available on request. The performance is calculated for the portfolio. The individual investor performance may differ as a result of initial fees, the actual investment date, the date of reinvestment and dividend withholding tax. The fund is invested in portfolios of collective investment schemes that levy their own charges, and which could result in a higher fee structure for the fund. Kindly direct all complaints to ipmc_complaints@fundrock.com.



MI-PLAN IP BALANCED PLUS FUND

PERFORMANCE As of 2025/02/28

FUND PERFORMANCE

	MI-PLAN IP Balanced Plus B5 Fund	South African MA High Equity	
1 Year	12.7%	13.8%	
3 Years*	9.2%	8.9%	
5 Years*	9.0%	11.1%	
10 Years*	7.0%	7.0%	
Fund - Highest annual return*	* (Rolling Maximum)	27.3%	
Fund - Lowest annual return** (Rolling Minimum) -18			

* Returns are annualised if period is longer than 12 months.
Annualised returns is the weighted average compound growth rate over the performance period measured. Fund
returns shown are based on NAV-NAV unit pricings calculated from Morningstar for a lump-sum investment with
income distribution reinvested (after fees and cost).

^{**}The highest and lowest annual returns are based on rolling 1 year returns with 1 month steps.

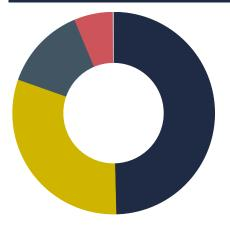
TOP 10 SA EQUITY HOLDINGS

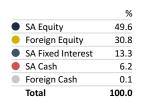
	% OF EQUITY
Naspers Ltd Class N	8.4%
Compagnie Financiere Richemont SA Class A	6.7%
Clicks Group Ltd	6.3%
Bidvest Group Ltd	6.0%
Standard Bank Group Ltd	5.7%
Capitec Bank Holdings Ltd	5.1%
Anglo American PLC	4.6%
BHP Group Ltd	4.3%
OUTsurance Group Ltd	4.2%

PORTFOLIO STRUCTURE

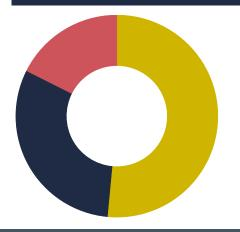
As of 2025/02/28

EFFECTIVE ASSET ALLOCATION





SA EQUITY SECTOR ALLOCATION





CONTACT DETAILS

Anton Turpin - Managing Director info@miplan.co.za

MI-PLAN Investment Partners and IP Management Company
1st Floor Mariendahl House, Newlands-on-Main, Newlands, 7700 PO Box 23271, Claremont, 7735 Client Service (IP) T +27 21 673 1340 | Miplan +27 21 657 5960

email: clientservices@ipmc.co.za www.MI-PLAN.co.za

MI-PLAN (Pty) Ltd (Reg. No 2008/001568/07) is a licensed Financial Services Provider No. 9383 ThinkCell (Pty) Ltd (Reg. No 2015/222873/07) is a licensed Financial Services Provider No. 49017 IP Management Company (RF) (Pty) Ltd (Reg. No 2007/017601/07)

ASISU MEMBER OF THE ASSOCIATION FOR SAVINGS & INVESTMENT SA management

The portfolio may include foreign investments and the following additional risks may apply: liquidity constraints when selling foreign investments and risk of non-settlement of trades; macroeconomic and political risks associated with the country in which the investment is made; risk of loss on foreign exchange transactions and investment valuation due to fluctuating exchange rates; risk of foreign tax being applicable; potential limitations on availability of market information which could affect the valuation and liquidity of an investment. All of these risks could affect the valuation of an investment in the fund.

Disclosure: IP Management is a registered Collective Investment Manager in terms of CISCA and performs administrative functions on cobranded MI-PLAN IP unit trusts for which it receives contracted fees. In terms of its license, IP Management Company may not conduct any other business of running a Collective Investment scheme. Accordingly, all intermediary service and advice where applicable, is provided by MI-PLAN in terms of its license for which remuneration is paid from the fees mandated in the supplemental deed and disclosed herein. MI-PLAN offers investors a unique liability matching offering that matches the client's portfolio to their unique needs as documented at www.miplan.co.za. The complexity and uniqueness of this process and variability of each client's needs, required that technology be used to embed MI-PLANs in the intermines a liability matched asset allocation, constructed using MI-PLAN IP funds. The design of the MI-PLAN software is based on the premise that the 25% allocated to MI-PLAN funds that provides the client with a foundation on which to choose other funds as mapped into the MI-PLAN software. As it's important to match the choice of product with the advice benchmark included in the MI-PLAN software should less than 25% of the client's product choice. No fee is charged for the software and no obligation is placed on the advisor to offer, conditions, the inflanced are included in the MI-PLAN software is not offer on offer to a minimum number of clients, this financial service. There are not one conditions placed on the advisors for the conditions government.

All existing and new investors in the MI-PLAN range of collective investments are made subject to confirmation and consent that all disclosures set out at www.miplan.co.za/disclosure have been read and agreed to. Importantly, as an investor, your specific consent regarding your personal information is granted to MI-PLAN as detailed. I consent to MI-PLAN and IP Management Company using my personal information for the purpose of ensuring compliance with the Protection of Personal Information Act and sharing of personal information as set out in www.miplan.co.za/disclosure and www.ipmc.co.za/terms-and-conditions.

The EAC is a standard industry measure which has been introduced to allow you to compare the charges you incur and their impact on the investment returns over specific periods http://www.ipmc.co.za/effectiveannual-cost to address the EAC illustrator. You can request an EAC calculation from ipmc_clientservices@fundrock.com or call us on 021 673-1340.