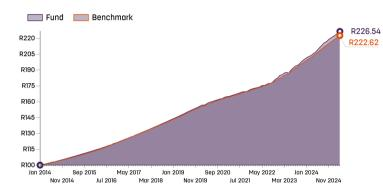


Fund Information

Fund Objective	Regular and high level of income with lower volatility and relative capital stability, through investments in bonds, fixed deposits and other interest earning securities.	
Fund Manager	Hollard Investment Managers (Pty) Ltd	
Class Launch Date	23 January 2014	
Total Fund Size	R 3,024,134,890 as at 2025-04-30	
ASISA Fund Sector	South African - Interest Bearing - Short Term	
Benchmark	Median of Sector	
Pension Fund Act Reg 28	Compliant	
Income Distribution Dates	Quarterly (month-end Mar, Jun, Sep, Dec)	
Investment Horizon	1 to 2 years or longer	
Codes	JSE: HPYPF ISIN: ZAE000182754	
Price Per Unit	99.69 cents	
Risk Rating	Conservative	

Performance

Value of R100 invested at inception and all distributions reinvested investment performance is for illustrative purposes only and calculated by taking actual initial account for amount shown with income reinvested on reinvestment date.



Performance Period (%)	Fund	Benchmark
1 year	10.26	9.35
3 years annualised	9.17	8.63
5 years annualised	7.47	7.23
7 years annualised	7.61	7.38
10 years annualised	7.68	7.55
Since inception annualised (135 months)	7.54	7.37
Since inception cumulative (135 months)	126.54	122.62

Annualised total return is the geometric average return earned by the fund each year, over a given period. Annualised return is calculated for periods greater than 12 months.

Statistics	(Ginca	Incention	١
SHURSHES	151111:12	mcenuon	

	Funa	Benchmark
Monthly standard deviation annualised (%)	0.89	0.50
Positive months (%)	99.26	99.26
Maximum drawdown (%)	-0.38	-0.01
Yield to maturity (gross annualised)	9.05	
Modified duration - (including ILBs)	1.04	
Modified duration - (excluding ILBs)	0.85	
Outperformance annualised (%)	0.17	
Months outperformed benchmark (%)	57.78	
Highest Annual Performance (%) *	10.97	9.77
Lowest Annual Performance (%) **	4.30	4.55

Highest or lowest consecutive 12-month returns since inception. This is a measure of how much the Fund and the benchmark returns have varied per rolling 12-month period

- Fund's highest 12-month return ending 30 September 2024
- Benchmark's highest 12-month return ending 30 September 2024 Fund's lowest 12-month return ending 31 October 2021 Benchmark's lowest 12-month return ending 31 October 2021

Investment Mandate

The fund's investment policy requires that:

- > At least 55% of assets to be invested in South African markets
- > Up to 45% of assets may be invested outside of South Africa
- The fund may not include equity securities, real estate securities or cumulative preference shares
- Up to 2 years weighted average modified duration of the fund's underlying
- > The fund may invest in listed & unlisted financial instruments (derivatives)

Investor Profile

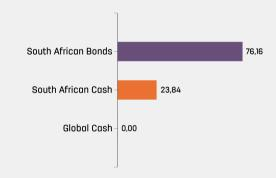
This fund is suitable for those investors who:

- > Seek exposure to a range of income-generating investment opportunities
- Are sensitive to the price fluctuations associated with equity and listed property holdings
- Wish to use the Fund as an income-focused "building block" in a diversified multi asset class portfolio

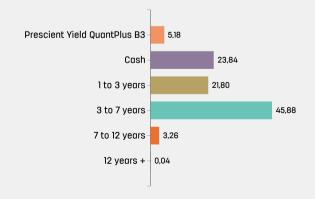
Fees & Expenses (%)

Total Investment Charge (incl. VAT period end 31 Dec 2024)	0.61
Total Expense Ratio	0.61
Transaction Cost	0.00
Initial Management Fee (incl. VAT)	0.00
Annual Management Fee (incl. VAT)	0.58
Performance Fees	N/A

Asset Allocation (%)



Sector & Maturity Exposure (%)



Source: Morningstar & Hollard Investments



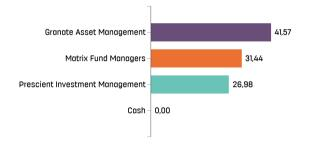
Top Holdings (%)

SAGB R213 28-02-31 7%	10.85
R2030 8.0% 31012030	5.81
R186 RSA 10.5% 21/12/2026	5.78
SAFLGB 9.35200% 170930	5.51
Prescient Yield QuantPlus B3	5.18
IVC333 9.508% 200730	3.00
SBK 8.4% 201025	2.42
SBK 8.15% 270226	2.35
R210 ILB 310328	2.28
FRB40 10.21% 110330	1.83
Other	54.98
Total	100.00

Income Distributions last 12 months (cents per unit)

Month	Dividends	Interest	Total
Mar 2025	0.000	1.912	1.912
Dec 2024	0.000	2.027	2.027
Sep 2024	0.000	2.115	2.115
Jun 2024	0.000	0.817	0.817
May 2024	0.006	1.930	1.936
Total	0.006	8.801	8.806

Underlying Manager Allocation (%)



Fund Managers

Ashveena Teeluckdharry-Khusial, CFA CAIA

Chief Investment Officer

Ashveena manages the Hollard BCI Unit Trust Funds and oversees the investment process. She is responsible for the asset allocation, manager research, portfolio construction and monitoring of the Hollard BCI Unit Trust Funds. Ashveena joined Hollard Investments in May 2015. from Liberty Financial Solutions where she managed the Liberty shareholder investment portfolio. Ashveena started her career at PPS Investments.



Conlias Mancuveni, FRM MBA

Head: Implemented Portfolio Solutions

Conlias co-manages the Hollard BCI Unit Trust Funds with responsibilities for asset allocation, manager research, portfolio construction and monitoring. He has over 15 years' experience in investment management. Conlias has also spent time in Australia where he was a Senior Investment Consultant for National Australia Bank, managing discretionary multi-asset portfolios and providing consulting services to institutional and high networth clients. He first joined Hollard Investments in March 2013, from PPS Investments where he was a Senior Investment Analyst



Contact Information

Investment Manager	Hollard Investment Managers (Pty) Ltd
Company Registration	1997/001696/07
Client Service	0860 202 202
Fax	011 351 3816
Email	customercare@hollardinvestments.co.za
Website	www.hollard.co.za/unit-trust-funds





Statutory Disclaimer & Notes

Boutique Collective Investments (RF) (Pty) Ltd ("BCI") is part of the Apex Group Ltd. BCI is a registered Manager of the Boutique Collective Investments Scheme, approved in terms of the Collective Investments Schemes Control Act, No 45 of 2002 and is a full member of the Association for Savings and Investment SA. Collective Investment Schemes in securities are generally medium to long term investments. The value of participatory interests may go up or down and past performance is not necessarily an indication of future performance. Valuation takes place daily and prices can be viewed on our website (www.hollard.co.za). The Manager does not guarantee the capital or the return of a portfolio. Collective Investments are traded at ruling prices and can engage in borrowing and scrip lending, Portfolio valuation and transaction cut of times for all Hollard BCI (Si funds except for the Hollard BCI Money Market Fund is 14:00. A schedule of fees, charges and maximum commissions is available on request. BCI reserves the right to close the portfolio to new investors and reopen certain portfolios from time to time in order to manage them more efficiently. Additional information, including application forms, annual or quarterly reports can be obtained from BCI, free of charge. Performance figures quoted for the portfolio is from Morningstar, as at the date of this document for a lump sum investment, using NAV-NAV with income reinvested and do not take any upfront manager's charge into account. Income distributions are declared on the exdividend date. Income is reinvested on the reinvestment date. Actual investment performance will differ based on the initial fees charge applicable, the actual investment date, the date of reinvestment and dividend withholding tax. Actual annual performance figures are available to existing investors on request. Investments in foreign securities may include additional risks such as potential constraints on liquidity and repatriation of funds, macroeconomic risk, political risk, foreign exchan

Current yield and is calculated daily.

Management Company Information: Buttique Collective Investments (RF) (Pty) Limited, Catnia Building, Bella Rosa Village, Bella Rosa Street, Bellville, 7530, Tel: +27 (021) 007 1500/1/2; Email: clientservices@bcis.co.zc; Website: www.bcis.co.za | Custodian / Trustee Information: The Standard Bank of South Africa Limited, Tel: +27 (021) 441 4100

Effective 24/05/2024: Hollard Prime Funds amalgamated with Hollard BCI Funds. Annualized return is the weighted average compound growth rate over the period measured.

Sub-Delegated Manager Contact Details:
Prescient Investment Management (Pty) Ltd: (T) +27 21 700 3600 (E) info@prescient.co.za | Granate Asset Management (Pty) Ltd: (T) +27 (21) 276 3450 (E) info@granate.co.za | Matrix Fund Managers (Pty) Ltd: (T) +27 (21) 673 7800 (E) info@matrixfm.co.za

Issued Date: 15-May-2025