

FOORD BOND FUND - CLASS B2

The fund aims to outperform the FTSE/JSE All Bond Index over rolling three-year periods with lower risk of loss. The fund is appropriate for South African investors seeking high income yields with prospects for capital growth and who have a moderate risk profile.

DOMICILE South Africa

MANAGEMENT COMPANY

Foord Unit Trusts (RF) (Pty) Ltd VAT Registration Number: 4560201594

FUND MANAGERS

Farzana Bayat and Rashaad Tayob

INCEPTION DATE

1 October 2022

BASE CURRENCY South African rands

CATEGORY

South African – Interest Bearing – Variable

BENCHMARK

FTSE/JSE All Bond Index (ALBI)

MINIMUM LUMP SUM / MONTHLY R50 000 / R1 000

PORTFOLIO SIZE

R1.5 billion
UNIT PRICE

1109.72 cents

NUMBER OF UNITS 270 339

LAST DISTRIBUTIONS 31/03/2025: 45.88 cents

30/09/2024: 45.19 cents

INCOME DISIBUTIONS End-March and end-September.

INCOME CHARACTERISTICS

In line with prevailing weighted average South African bond market yields.

PORTFOLIO ORIENTATION

A broad spectrum of listed and unlisted SA fixed interest securities of variable durations, reflecting the managers' assessment of interest rate trends. Weighted average duration will typically be within two years of the ALBI's.

SIGNIFICANT RESTRICTIONS

Zero equity exposure; complies with pension fund investment regulations (Regulation 28).

FOREIGN ASSETS N/A

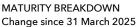
RISK OF LOSS

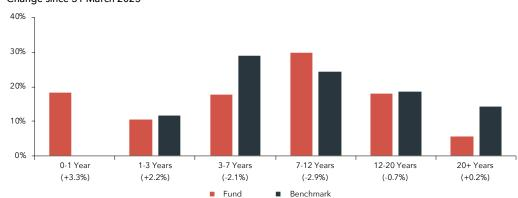
Low in periods longer than three years, high in periods shorter than one year.

TIME HORIZON

Longer than three years.

ISIN NUMBER ZAE000313607





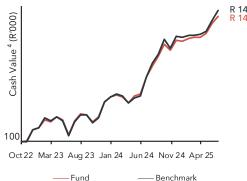
PORTFOLIO STATISTICS

| | FUND | BENCHMARK | RELATIVE TO ALBI |
|--|------------|-------------|------------------|
| Yield ¹ | 10.01% | 9.74% | |
| Weighted average time to maturity | 8.69 years | 10.81 years | |
| | | | |
| Total duration ² | 4.47 | 5.55 | -1.08 |
| – Fixed rate duration | 3.76 | 5.55 | -1.79 |
| - Inflation linked duration | 0.67 | - | 0.67 |
| Floating rate duration | 0.04 | - | 0.04 |

CREDIT EXPOSURE BREAKDOWN %

| RATING ³ | % | SECTOR | % |
|---------------------|-----|----------------|-----|
| F1+ | 18 | Big four banks | 18 |
| F1 | - | SA Corporates | 4 |
| AAA | 78 | SA Government | 78 |
| AA | 4 | | |
| Α | - | | |
| Other | - | | |
| TOTAL | 100 | TOTAL | 100 |
| | | | |

PORTFOLIO VS BENCHMARK



PORTFOLIO PERFORMANCE % (PERIODS GREATER THAN ONE YEAR ARE ANNUALISED⁵)

| | CASH VALUE⁴ | SINCE INCEPTION | 1 YEAR | 6 MONTHS | 3 MONTHS | YTD | THIS MONTH |
|-------------------|----------------|--------------------|-----------|-------------|-------------|-----|---------------|
| Fund ⁶ | R 141,512 | 13.5 | 16.7 | 6.2 | 5.1 | 6.2 | 1.8 |
| Benchmark | R 143,386 | 14.0 | 18.4 | 6.6 | 5.9 | 6.6 | 2.3 |
| | | | | | | | |
| Fund highest 6,7 | | 25.7 | 16.7 | | | | |
| Fund lowest 6,7 | | 4.5 | 16.7 | | | | |

^{*}Please refer footnotes overleaf.

IMPORTANT INFORMATION FOR INVESTORS

Foord Unit Trusts (RF) (Pty) Ltd (Foord) is an approved CISCA Management Company (#10), regulated by the Financial Sector Conduct Authority. Portfolios are managed by Foord Asset Management (Pty) Ltd, an authorised Financial Services Provider (FSP: 578). The custodian/trustee of Foord Unit Trusts is RMB Custody and Trustee Services (a division of FirstRand Bank Limited), contactable on T: 087 736 1732,F: 0860 557 774, www.rmb.co.za.

Collective Investment Schemes in Securities (unit trusts) are generally medium- to longterm investments. The value of participatory interests (units) may go down as well as up and past performance is not necessarily a guide to the future. Performance is calculated for the portfolio. Individual investor performance may differ as a result of the actual investment date, the date of reinvestment and withholding taxes Performance may be affected by changes in the market or economic conditions and legal, regulatory and tax requirements. Foord does not provide any guarantee either with respect to the capital or the performance return of the investment. Unit trusts are traded at ruling prices and can engage in borrowing. Foord does not engage in scrip lending. Commission and incentives may be paid and if so, this cost is not borne by the investor. A schedule of fees and charges and maximum commissions is available on request. Distributions may be subject to mandatory withholding taxes. Portfolio information is presented using effective exposures. A fund of funds invests only in other Collective Investment Scheme portfolios, which may levy their own charges, which could result in a higher fee structure. A feeder fund is a portfolio that, apart from assets in liquid form, consists solely of units in a single portfolio of a Collective Investment Scheme which could result in a higher fee structure. Foord is authorised to close the portfolio to new investors in order to manage the portfolio more efficiently in accordance with its mandate.

Unit trust prices are calculated on a net asset value basis, which is the total value of all assets in the portfolio including any income accruals and less any permissible deductions from the portfolio. Forward pricing is used. Prices are determined at 15h00 each business day and are published daily on www.foord.co.za. The cut-off time for instruction is 14h00 each business day.

The portfolio may include underlying foreign investments. Fluctuations or movements in exchange rates may cause the value of underlying foreign investments to go up or down. The underlying foreign investments may be adversely affected by political instability as well as exchange controls, changes in taxation, foreign investment policies, restrictions on repatriation of investments and other restrictions and controls that may be imposed by the relevant authorities in the relevant countries.

This document is not an advertisement, but is provided exclusively for information purposes and is not an offer or solicitation to purchase, sell or otherwise deal with any particular investment. Economic forecasts and predictions are based on Foord's interpretation of current factual information and exploration of economic activity based on expectation for future growth under normal economic conditions, not dissimilar to previous cycles. Forecasts and commentaries are provided for information purposes only and are not guaranteed to occur. While we have taken and will continue to take care that the information contained herein is true and correct, we request that you report any errors to Foord at unittrusts@foord.co.za. The document is protected by copyright and may not be altered without prior written consent.

Foord Asset Management is a member of the Association for Savings and Investment SA.

This is a Minimum Disclosure Document.

Additional detailed analysis is published in the Quarterly Portfolio Report available on www.foord.co.za.

Published on 04 July 2025.

MONTHLY PERFORMANCE %

| | JAN | FEB | MAR | APR | MAY | JUN | JUL | AUG | SEP | OCT | NOV | DEC |
|------|------|-------|-------|-------|-------|------|------|-------|-------|-------|------|-------|
| 2022 | | | | | | | | | | 0.28 | 3.69 | 0.48 |
| 2023 | 2.66 | -0.58 | 1.26 | -0.74 | -4.58 | 4.57 | 1.90 | -0.02 | -2.40 | 1.69 | 4.54 | 1.58 |
| 2024 | 0.36 | -0.38 | -1.66 | 1.81 | 0.62 | 4.88 | 2.90 | 2.72 | 3.20 | -1.59 | 2.44 | -0.07 |
| 2025 | 0.55 | 0.26 | 0.15 | 0.86 | 2.38 | 1.83 | | | | | | |

FEE RATES (CLASS B2)

| Initial, exit and switching fees | 0.0% |
|----------------------------------|----------------|
| Manager's charge | 0.25% plus VAT |

TOTAL INVESTMENT CHARGE %

| | 12 MONTHS | 36 MONTHS* |
|------------------------------|-----------|------------|
| Total expense ratio (TER) | 0.31 | 0.29 |
| – Manager's charge (basic) | 0.25 | 0.25 |
| – VAT and sundry costs | 0.06 | 0.04 |
| Transaction costs (incl VAT) | 0.00 | 0.00 |
| Total investment charge | 0.31 | 0.29 |

^{*}Estimated as the fund was incepted less than three years ago. The manager has applied the best estimate of the costs annualised for a year which is grounded on fair principles of ASISA's standard on the Calculation and Disclosure of Total Expense Ratios and Transaction costs.

A TER is a measure of a portfolio's annual expenses, fees and charges, expressed as a percentage of the average daily value of the portfolio. These expenses include the annual fee, VAT, audit fees, bank charges and costs (excluding trading costs) incurred in any underlying funds. Included in the TER, but separately disclosed, is a performance fee (or credit) resulting from overperformance (or underperformance) against the benchmark. A higher TER does not necessarily imply a poor return, nor does a low TER imply a good return. The current TER cannot be regarded as an indication of future TERs. Performance return information and prices are always stated net of the expenses, fees and charges included in the TER. The TER for the fund's financial year ended 31 March 2025 was 0.40%.

Please visit our website for more information regarding our investment track record, the Foord team, current and archived news items, or forms and documents.

This information is provided free of charge.

T. +27 21 532 6969 E. unittrusts@foord.co.za www.foord.co.za



¹ The yield for an interest bearing security is it's annual income divided by it's current price expressed as a percentage. For the fund, the yield is a weighted average yield of all underlying interest bearing securities as at the last day of the month. It is subject to change as market rates and underlying investments change.

² Duration is the measure of the sensitivity of the price of the instrument to a change in interest rates, with a smaller number indicating less sensitivity and a larger number indicating more sensitivity.

³ Average credit rating from rating agencies.

⁴ Current value of R100 000 notional lump sum invested at inception, distributions reinvested (graphically represented in R'000s above).

⁵ Converted to reflect the average yearly return for each period presented.

⁶ Net of fees and expenses.

Highest and lowest actual 12 month rand return achieved.

Note: Totals may not cast perfectly due to rounding.