ANCHOR BCI CORE INCOME FUND

A CLASS | May 2025

Minimum Disclosure Document | Issued 06 June 2025



INVESTMENT OBJECTIVE


The **Anchor BCI Core Income Fund** aims to preserve capital whilst providing income returns.

INVESTMENT PHILOSOPHY

The Anchor BCI Core Income Fund aims to preserve capital, whilst providing income returns higher than those offered by traditional money market portfolios. Investments to be acquired for the portfolio may include assets in liquid form, money market instruments, bonds, fixed deposits, floating-rate instruments, and other interest-earning instruments. The portfolio may also invest in participatory interests and other forms of participation in portfolios of collective investment schemes, registered in South Africa as well as other similar schemes operated in territories with a regulatory environment which is to the satisfaction of the manager and trustee, and of a sufficient standard to provide investor protection at least equivalent to that in South Africa and which is consistent with the portfolio's primary objective. The portfolio may from time to time invest in listed and unlisted financial instruments, in order to achieve the portfolio's investment objective.

MONTHLY RETURNS (%)

YEAR	JAN	FEB	MAR	APR	MAY	JUN	JUL	AUG	SEP	OCT	NOV	DEC	YTD
2025	0.8	0.7	0.7	0.7	0.7								3.7
2024	0.8	0.7	0.7	0.8	0.8	0.8	0.9	0.8	0.8	0.7	0.7	0.8	9.8
2023	0.7	0.6	0.7	0.7	0.8	0.9	0.8	0.8	0.7	0.8	0.9	0.7	9.6
2022	0.5	0.5	0.6	0.5	0.6	0.4	0.3	0.6	0.4	0.7	0.5	0.7	6.5
2021	0.4	0.4	0.4	0.4	0.4	0.4	0.4	0.5	0.3	0.4	0.4	0.4	4.9
2020									0.4	0.6	0.6	0.5	2.1

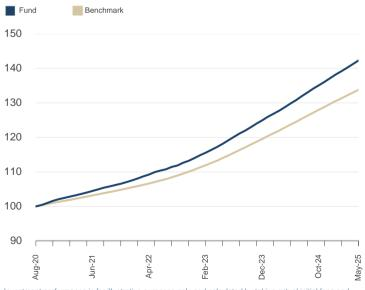


RISK PROFILE: LOW

- This portfolio has no equity exposure, resulting in low risk, stable investment returns.
- The portfolio is exposed to interest rate risks.
- The portfolio is suitable for short term investment horizons.

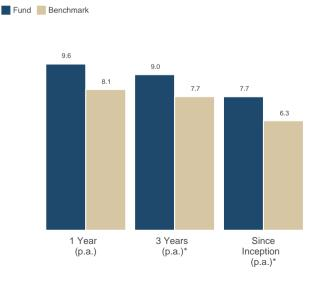
FUND PERFORMANCE SINCE INCEPTION

Growth of R100 investment (cumulative)



Investment performance is for illustrative purposes only and calculated by taking actual initial fees and ongoing fees into account for the amount shown with income reinvested on reinvestment date.

FUND PERFORMANCE AT 31 MAY 2025 (%)



*Annualised return is the weighted average compound growth rate over the period measured.

ASSET & SECTOR ALLOCATION AT 31 MAY 2025 (%)



► Floating Rate Bonds - 94.7 Nominal Bonds - 2.5 NCD - 2.0 N Local Cash - 0.8

FUND MANAGER





Nolan Wapenaar

Lelethu Poswa

INFORMATION & DISCLOSURES

ISIN Number 7AF000288809

2023 (CPU) Jun 2.25; Sep 2.35; Dec 2.36 | 2024 (CPU) Mar Distributions 2.32; Jun 2.40; Sep 2.43; Dec 2.27 | 2025 (CPU) Mar 2.18

INVESTMENT MANAGER

Anchor Capital (Pty) Ltd is an authorised Financial Services Provider FSP 39834.

- Additional information, including application forms, annual or quarterly reports can be obtained from BCI, free of charge or can be accessed on our website (www.bcis.co.za)
- Valuation takes place daily and prices can be viewed on our website (www.bcis.co.za) or in the daily newspaper.
- Actual annual percentage figures are available to existing investors on request.
- Upon request the Manager will provide the investor with quarterly portfolio investment holdings reports.

SUBSCRIPTIONS

Valuation time 15h00 Transaction cut-off time 14h00

Payment reference Initials and Surname

Minimum investment amount *None

Please send proof of deposit to fax (011) 263 6152 or

e-mail instructions@bci-transact.co.za *Fixed Administration Fee: R15 excluding VAT which will apply to all direct investor accounts with balances of less than R100 000 at month end, unless an investor transacts online, in which case no such fee will be levied.

MANAGEMENT COMPANY INFORMATION

Boutique Collective Investments (RF) (Pty) Ltd, Catnia Building Bella Rosa Village, Bella Rosa Street, Belville, 7530 Tel: 021 007 1500/1/2

Email: clientservices@bcis.co.za | www.bcis.co.za

FAIS CONFLICT OF INTEREST DISCLOSURE

Please note that your financial advisor may be a related party to the co-naming partner and/or BCI. It is your financial advisor's responsibility to disclose all fees he/she receives from any related party. The portfolio's TER recase note that your limited advision in high be a related party to the Cortaining partner and/ord. It is your limited advision is responsibility to disclose all lees held by portfolio to BCI, the trustees, the auditors, banks, the co-naming partner, underlying portfolios, and any other investment consultants/ managers as well as distribution fees and LISP rebates, if applicable. The portfolio's performance numbers are calculated net of the TER expenses. The investment manager earns a portion of the service charge and performance fees where applicable. In some instance portfolios invest in other portfolios which forms part of the BCI Schemes. These investments will be detailed in this document, as applicable. Boutique Collective Investments adopted the ASISA Standard on Effective Annual Cost ("EAC"). The EAC measure allows you to compare charges on your investments as well as distribution fees and LISP rebates, if applicable. Boutique Collective Investments adopted the ASISA Standard on Effective Annual Cost and access to the EAC calculator please visit our website at www.bcis.co.za. BCI calculates the EAC as per the ASISA standard for a period of 3 years up until the most recent TER reporting period.

DISCLAIMER

Boutique Collective Investments (RF) (Pty) Ltd ("BCl") is part of the Apex Group Ltd. BCl is a registered Manager of the Boutique Collective Investments Scheme, approved in terms of the Collective Investments Schemes. Control Act, No 45 of 2002 and is a full member of the Association for Savings and Investment SA. Collective Investment Schemes in securities are generally medium to long term investments. The value of participatory interests may go up or down and past performance is not necessarily an indication of future performance. The Manager does not guarantee the capital or the return of a portfolio. Collective Investments are traded at ruling prices and can engage in borrowing and scrip lending. A schedule of fees, charges and maximum commissions is available on request. BCI reserves the right to close the portfolio to new investors and reopen certain portfolios from time to time in order to manage them more efficiently. Performance figures quoted for the portfolio are from Morningstar, as at the date of this document for a lump sum investment, using NAV-NAV with income reinvested and do not take any upfront manager's charge into account. Income distributions are declared on the ex-dividend date. Actual investment performance will differ based on the initial fees charge applicable, the actual investment and dividend withholding tax. Investments in foreign securities may include additional risks such as potential constraints on liquidity and repartation of funds, macroeconomic risk, political risk, foreign exchange risk, tax risk, settlement risk as well as potential limitations on the availability of market information. Should the portfolio invest into another Anchor BCI co-named portfolio, the investing fund will be reimbursed for any net investment management fees incurred by the investment so that there is no additional fee payable to Anchor.

Certain investments - including those involving futures, options, equity swaps, and other derivatives may give rise to substantial risk and might not be suitable for all investors. Income funds derive their income from interest-bearing instruments in accordance with Section 100(2) of the Act. The yield is a current yield and is calculated daily. Boutique Collective Investments (RF) Pty Ltd retains full legal responsibility for the third party named portfolio. Although reasonable steps have been taken to ensure the validity and accuracy of the information in this document, BCI does not accept any responsibility for any claim, damages, loss or expense, however it arises, out of or in connection with the information in this document, whether by a client, investor or intermediary. This document should not be seen as an offer to purchase any specific product and is not to be construed as advice or guidance in any form whatsoever. Investors are encouraged to obtain independent professional investment and taxation advice before investing with or in any of BCI/the Manager's roducts. Access the BCI Privacy Policy and the BCI Terms and Conditions on the BCI website (www.bcis.co.za)





FUND MANAGER COMMENTARY AT 31 MAY 2025

TOP TEN HOLDINGS AT 31 MAY 2025 (%)

Republic of South Africa - 2030 Bond

Nedbank Limited - 2031 Bond

Absa Bank Limited - 2031 Bond

Absa Group Limited - 2027 Bond

Absa Group Limited - 2028 Bond

Absa Bank Limited - 2028 Bond

Investec Limited - 2026 Bond

FirstRand Bank Limited - 2030 Bond

Republic Of South Africa - 2031 Bond

Nedbank Limited - 2030 Bond

Volatility eased in May as trade negotiations between the US and several of its key trading partners progressed. Global risk appetite gained momentum throughout the month, buoyed by a positive development in US-China trade talks held in Geneva. Officials from both countries agreed to reduce reciprocal tariffs substantially - the US lowered its duties on Chinese imports from 145% to 30%, while China cut its tariffs on US goods from 125% to 10% during a 90-day pause period. On the domestic fiscal front, the government tabled its FY25/FY26 budget for a third time, following two failed attempts due to a tax dispute. The latest iteration faced the challenging task of achieving fiscal balance in the absence of a proposed VAT hike and against a deteriorating economic backdrop. Despite these headwinds, the budget reaffirmed the government's commitment to fiscal consolidation and bond issuance was kept unchanged, offering some reassurance to financial markets. On the monetary policy side, the South African Reserve Bank (SARB) cut the policy rate by 25 bpts to 7.25% at its May meeting. The SARB also discussed a scenario targeting a 3% inflation objective, which corresponds to the low end of the current target range. The SARB indicated that a 3% target could be more desirable than the current range, which it considers too wide and elevated. Following this, market participants began recalibrating inflation expectations, leading to a decline in breakeven inflation rates across the curve. As a result, the South African Government Bond (SAGB) yield curve flattened over the month. Long-dated yields fell by approximately 35 bps, while short-term yields declined by c. 15 bps. Forward rate agreements (FRAs) suggest that the local policy rate may bottom at 6.75%. To continue taking advantage of the high policy rate environment, over 90% of the portfolio is allocated to floating-rate notes. To partially mitigate the expected decline in income as policy rates fall, the portfolio includes inverse floaters, managed within strict duration parameters. The portfolio's average life is 3.6 years, with a weighted average credit spread of 1.61%. Approximately 85% of holdings are AAA and AA-rated instruments, ensuring low credit risk. The fund continues to harvest low-risk credit premiums. The fund's primary objective remains capital preservation while delivering income returns that exceed those of traditional money market portfolios

FFF DFTAILS

	Class A
Initial Fees (BCI) (Incl. VAT)	0%
Annual Management Fee (Incl. VAT)	
Class A	0.63%
Performance Fee	None
TER and Transaction Cost (Incl. VAT)	
Basic	Mar 25: 0.65% (PY): 0.65%
Portfolio Transaction Cost	Mar 25: 0.00% (PY) 0.00%
Total Investment Charge	Mar 25: 0.65% (PY) 0.65%

A higher TER ratio does not necessarily imply a poor return, nor does a low TER imply a good return. The current TER cannot be regarded as an indication of future TER's. Transaction Costs are a necessary cost in administering the Fund and impacts Fund returns. The TIC should not be considered in isolation as returns may be impacted by many other factors over me including market returns, the type of Fund, the investment decisions of the investment manager and the TER. The TER and Transaction cost calculations are based upon the portfolio's direct costs for the financial year ended 31 December 2024, whilst the underlying portfolios ratio and cost calculations are based upon their most recent published figures, being 31 March 2025.

CUSTODIAN / TRUSTEE INFORMATION

The Standard Bank of South Africa Ltd

Tel: 021 441 4100

3.1

23

22

1.9

1.6

1.5

1.5

1.5

1.4

1 4